



Interior designer Kate Walker of KWD, based in Victoria's Mt Martha, doesn't renovate rooms just for the sake of it. If part of a home is in good condition, she encourages clients to leave it as is and focus on what needs attention. The flowon effect of this is not only money saved but money better spent elsewhere, such as on premium finishes and appliances.

In the bathrooms, laundries and mudrooms she creates, Kate shows how good looks and clever design can work hand in hand. A devotee of custom cabinetry, Kate loves to maximise style and storage with joinery that's brimming with practical hooks, drawers, cupboards and shelves. In laundries, she often allows enough space for two washing machines - making life easier for busy families - while her bathrooms increasingly feature double vanities and showers for extra convenience. And in the mudrooms featured on these pages, she offers a nod to farmhouse style, with all its utilitarian features, but executes each space with a thoroughly modern aesthetic.

How would you describe your design aesthetic? At KWD we work with a wide variety of budgets and aesthetics. We're not known for one particular style – we are focused on understanding our client's vision and designing their dream home, and taking it to a level that is beyond what they ever imagined.

Bathrooms, powder rooms, laundries and mudrooms were once an afterthought in Australian residential design. How has that changed? There has been a pronounced shift. The cost of building has increased significantly, and the focus on these rooms has been more on designing larger and more luxurious spaces. These rooms are no longer hidden away. Historically, the laundry and bathroom were outbuildings – so secondary that they weren't even attached to the main house. Now these rooms are very much part of the 'house proper' and it's not uncommon for powder rooms, bathrooms, laundries and mudrooms to be easily visible. More money is being spent on these spaces and they are being designed to elevate the whole feeling of the home, with finishes to rival that of the kitchen.

What are some of the luxuries you include in these rooms? In a laundry, a drying cupboard is a must for looking after delicate fabrics and managing clothing in the cooler months. In a mudroom, having a drop zone for each person is essential, be it a locker, hamper or shoe drawer. It creates a sense of harmony and organisation that makes the household flow smoothly. The powder room can be the most flamboyant space in the home. It's generally the smallest room and can definitely pack a punch. Luxury for a bathroom is definitely space. Having double showers and vanities is very hotel-esque, so designing large bathrooms with a clever use of space is the most effective way to create a sense of luxury.

Do you enjoy designing these more intimate and utilitarian spaces? These are my favourite rooms to design. You can create beautiful, intelligent rooms with clever space planning and joinery design. There's nothing quite like getting ready in the morning in a lovely bathroom that's been thoughtfully designed and where there's a special place for everything you need.

What is top of your clients' lists of must-haves for these rooms?



"We focus on understanding our client's vision and designing their dream home to a level beyond what they ever imagined." Kate Walker

We are seeing more people need two washing machines in the laundry. For busy families, being able to do two quick loads of washing in the morning is high on the agenda. We find our clients are always happy for us to use our design flair in powder rooms. And for bathrooms, double vanities and double showers are the most popular requests.

What are your key considerations when designing these spaces?

Bathroom: Space and light. Powder room: Incorporating favourite design elements from other areas. Laundry: It's important to deep dive into how the family operates. Do they wash clothes daily or weekly? For daily washing, two washing machines is ideal, and weekly washing requires hampers for dirty laundry. Mudroom: Each person needs their own zone so that an individual's items are easily found and stored.

Some of these rooms have to work hard in a small space. How do you maximise aesthetics and functionality? For small spaces, it all comes down to clever cabinetry – taking it up to the ceiling and making sure there's no wasted space. One of our design ideologies at the moment is creating a space called a 'utility room' that combines the laundry and the mudroom, and includes an island bench in the middle. It can become a second homework table, a clothes-sorting table, a present-wrapping table or a day study. I love this concept, and because this space is the heartbeat of the home, if it's running really well the rest of the house can be a relaxing sanctuary.


If your client wants to include one key luxury element in these rooms, what would you advise them to choose? Custom joinery design.

Is there a product or supplier you go back to again and again in your design work for these spaces? We love working with Winning Appliances to ensure that the laundry appliances work really effectively for the homeowners. And for tapware, while it's such a practical, functional element that is used multiple times a day, it can also be so beautiful and timeless, which is why we always go back to The English Tapware Company.

What is the best reaction you've had from a client to one of your finished rooms? "You have deciphered, designed and implemented what I didn't even know I wanted, and I only want it now that I have it." katewalkerdesign.com.au







"Designing large bathrooms with a clever use of space is the most effective way to create a sense of luxury." Kate Walker

---





## BATHROOM design notes

**BATH** Kado 'Lussi' freestanding bath, Reece

**BASIN** S-Line S20 undercounter basin, Rogerseller

TAPWARE Brodware 'Yocato' tapware and accessories in Aged Iron, E&S

JOINERY Custom cabinets designed by KWD

**BENCHTOP** Bianco Carrara marble, KWD & Co.

HARDWARE Sydney handles in Carbon Black and Halifax knobs in Carbon Black, all Hepburn Hardware

## **DOORS & WINDOWS**

Natural oak from Farmers Doors, made by Padbury Woods

**SHUTTERS** Lynch's Window Fashions

**WALLS** Norwich handmade tiles in Olive, KWD & Co.

**LIGHTING** Hulton sconce in bronze with crystal backplate and glass shade, The Montauk Lighting Co.

FLOORING Concrete Moss and Concrete Grey tiles, KWD & Co.





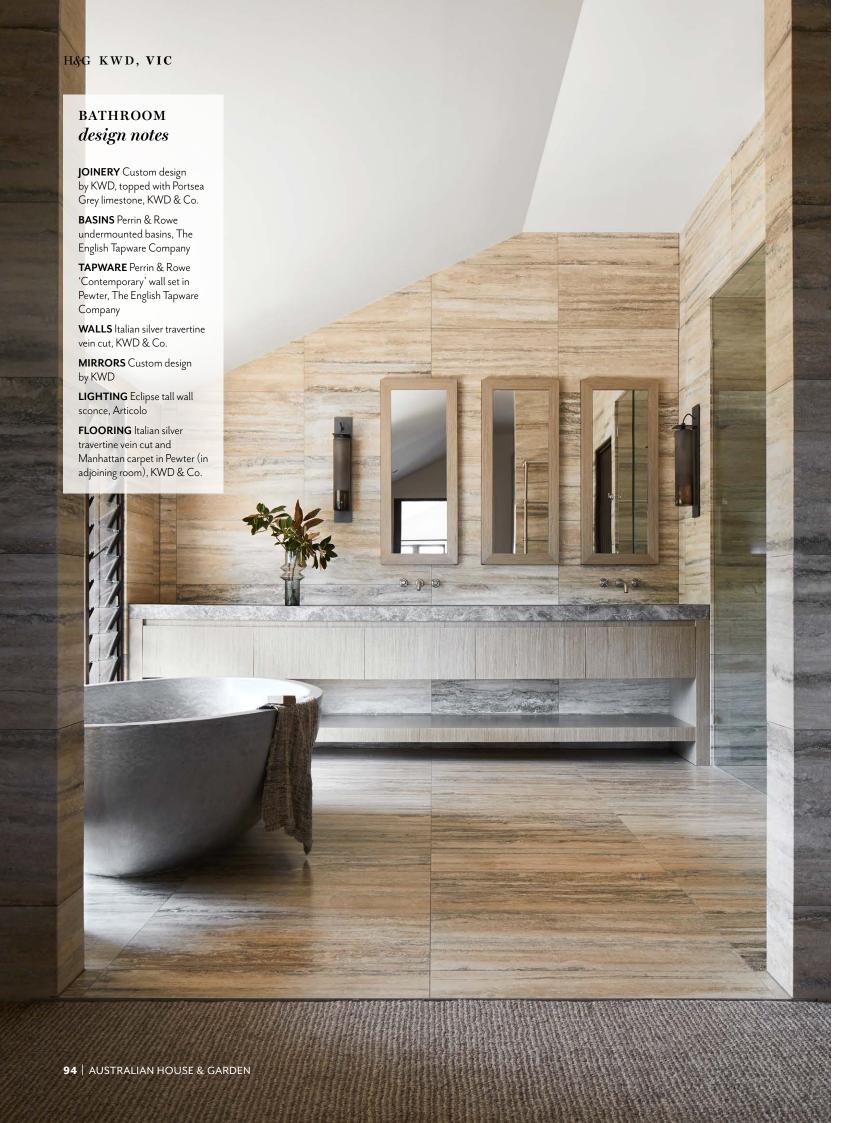









"More money is being spent on these spaces and they are being designed to elevate the whole feeling of the home, with finishes to rival that of the kitchen." Kate Walker





"There's nothing quite like getting ready in the morning in a beautiful bathroom that's been thoughtfully designed and where there's a special place for everything you need." Kate Walker








"While tapware is such a functional element that is used multiple times a day, it can also be so beautiful and timeless." Kate Walker












"For small areas, it all comes down to clever cabinetry – taking it up to the ceiling and making sure there's no wasted space." Kate Walker





"In a mudroom, having a drop zone for each person is essential. It creates a sense of harmony and organisation that makes the household flow smoothly." Kate Walker

J-H - 11 - .... A .... J - .... - ... - ... - ... - ... - ... - ...



